

The British Journal of Psychiatry

Severe mental illness in 33 588 prisoners worldwide: systematic review and meta-regression analysis Seena Fazel and Katharina Seewald

BJP 2012, 200:364-373.

to this article at

Access the most recent version at DOI: 10.1192/bjp.bp.111.096370

SupplementarySupplementary material can be found at: **Material** http://bjp.rcpsych.org/content/suppl/2012/03/29/200.5.364.DC1.html

This article cites 0 articles, 0 of which you can access for free at: References

http://bjp.rcpsych.org/content/200/5/364#BIBL

To obtain reprints or permission to reproduce material from this paper, please Reprints/

write to permissions@rcpsych.ac.uk permissions

http://bjp.rcpsych.org/cgi/eletter-submit/200/5/364 You can respond

Downloaded

http://bjp.rcpsych.org/ on May 3, 2012 Published by The Royal College of Psychiatrists from



Review article

Severe mental illness in 33 588 prisoners worldwide: systematic review and metaregression analysis

Seena Fazel and Katharina Seewald

Background

High levels of psychiatric morbidity in prisoners have been documented in many countries, but it is not known whether rates of mental illness have been increasing over time or whether the prevalence differs between low–middle-income countries compared with high-income ones.

Aims

To systematically review prevalence studies for psychotic illness and major depression in prisoners, provide summary estimates and investigate sources of heterogeneity between studies using meta-regression.

Method

Studies from 1966 to 2010 were identified using ten bibliographic indexes and reference lists. Inclusion criteria were unselected prison samples and that clinical examination or semi-structured instruments were used to make DSM or ICD diagnoses of the relevant disorders.

Results

We identified 109 samples including 33 588 prisoners in 24 countries. Data were meta-analysed using random-effects

models, and we found a pooled prevalence of psychosis of 3.6% (95% CI 3.1–4.2) in male prisoners and 3.9% (95% CI 2.7–5.0) in female prisoners. There were high levels of heterogeneity, some of which was explained by studies in low–middle-income countries reporting higher prevalences of psychosis (5.5%, 95% CI 4.2–6.8; P=0.035 on metaregression). The pooled prevalence of major depression was 10.2% (95% CI 8.8–11.7) in male prisoners and 14.1% (95% CI 10.2–18.1) in female prisoners. The prevalence of these disorders did not appear to be increasing over time, apart from depression in the USA (P=0.008).

Conclusions

High levels of psychiatric morbidity are consistently reported in prisoners from many countries over four decades. Further research is needed to confirm whether higher rates of mental illness are found in low- and middle-income nations, and examine trends over time within nations with large prison populations.

Declaration of interest

None

There are over 10 million prisoners worldwide, a population that has been growing by about 1 million per decade. In 2008, the USA had the largest number of people imprisoned at 2.3 million and the highest rate per head of population (at 756 per 100 000 people compared with a median of 145 per 100 000 worldwide), and China, Russia, Brazil and India had more than a quarter of a million prisoners each. It has been widely reported that prisoners have elevated rates of psychiatric disorders compared with the general population, including for psychosis, depression, personality disorder and substance misuse, which are risk factors for elevated suicide rates,^{2,3} premature mortality on release from prison⁴ and increased reoffending rates.^{5,6} It is estimated that suicide rates within prison are increased four to five times⁷ and deaths within the first week of release 29-fold higher⁸ than rates in the general population. Further, a recent review found that reoffending rates are increased by 40% in offenders with psychotic disorders compared with non-mentally ill offenders.⁵

A previous systematic review estimated that the prevalence of psychosis was typically 4% in prisoners of both genders, and that of major depression was 10% in men and 12% in women. However, this review is now a decade old, and, as many psychiatric institutions have continued to reduce their bed numbers, and number of commentators have suggested that rates of severe mental illness have been increasing over time in prisoners, although empirical evidence in support of this is inconsistent and experts have suggested that measures introduced by the World Health Organization and other international humanitarian agencies have improved prison care. In addition, there has been no review, to our knowledge, of the mental health of prisoners in low—middle-income countries, although the vast majority of

prisoners now live in such countries.¹ As there is a substantial body of new evidence, ¹⁴ we have conducted a new systematic review and meta-analysis of the prevalence of psychosis and major depression, and used subgroup analyses and meta-regression to explore possible sources of heterogeneity between studies. We hypothesise that there has been an increase in the rates of psychosis and major depression over time, and that low–middle-income countries have higher prevalences of these conditions due to their less resourced community and prison healthcare services.¹⁵

Method

We identified publications estimating the prevalence of psychotic disorders (including psychosis, schizophrenia, schizophreniform disorders, manic episodes) and major depression among prisoners that were published between 1 January 1966 and 31 December 2010. For the period 1 January 1966 to 31 December 2000, methods are described in a previous systematic review conducted by one of the authors (S.F.). For the update and expanded review, from 1 January 2001 to 31 December 2010, we used the following databases: PsycINFO, Global Health, MEDLINE, Web of Science, PubMed, National Criminal Justice Reference Service, EMBASE, OpenSIGLE, SCOPUS, Google Scholar, scanned references and corresponded with experts in the field (Fig. 1). Key words used for the database search were the following: mental*, psych*, prevalence, disorder, prison*, inmate, jail, and also combinations of those. Non-English language articles were translated. We followed PRISMA criteria.16

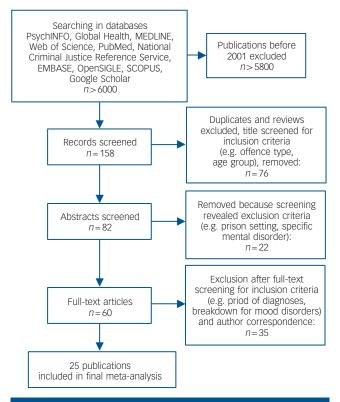


Fig. 1 Flow diagram showing the different steps involved in searching for relevant publications (2001–2010).

Inclusion criteria were the: (a) study population was sampled from a general prison population; (b) diagnoses of the relevant disorders were made by clinical examination or by interviews using validated diagnostic instruments; (c) diagnoses met standardised diagnostic criteria for psychiatric disorders based on the ICD or the DSM; (d) prevalence rates were provided for the relevant disorders in the previous 6 months.

In order to include unselected, representative and generalisable prison samples we only selected studies that conducted a diagnostic interview with a general prison population. We excluded those studies that used a screening tool before conducting the diagnostic $interview^{6,17,18}$ (as this may lead to an underestimate if the screening tool had poor sensitivity or overestimates if the tool had poor specificity). We also excluded sampled selected populations, for example by offence type 19,20 (as there is evidence that selecting some offender groups may also lead to overestimates, which is particularly the case for murder and attempted murder²¹), or age group²² (including solely juvenile prisoners²³ or prisoners who were in healthcare settings²⁴). For example, one study that used a screening tool to identify mentally ill prisoners and was excluded reported a prevalence of 32% for schizophrenia.²⁵ Studies that did not separate sentenced from remand prisoners in their report²⁶ and duplicates were excluded. In this update, we did not include personality disorder due to the high heterogeneity reported in the previous work.9 For substance misuse and post-traumatic stress disorder, there are more recent reviews^{27,28} and a substantial body of new work has not emerged since their publication.²⁹

Data extraction

We extracted information on the year of interview, geographical location, gender, remand/detainee (including jail inmates) or

sentenced prisoner, average age, method of sampling, sample size, participation rate, type of interviewer, diagnostic instrument, diagnostic criteria (ICD v. DSM), numbers diagnosed with psychotic disorders (ICD-10: F20.xx-F29.xx, F30.xx; DSM-IV: 293.xx, 295.xx), and major depression (ICD-10, F 32.xx, F33.xx; DSM-IV: 296.2x, 296.3x). Where there was schizophrenia and other psychotic disorders reported separately, we combined them to produce a single prevalence. For one publication, 30 we collated 'Dépression endogène-Mélancolie', 'Etat dépressif chronique' and 'Symptômes psychotiques contemporains des épisodes thymiques' as indicating major depression. The data from each of the identified publications were subdivided into four samples (men v. women, remand/detainee v. sentenced prisoners). In contrast to our previous review, we included data on low-middle-income countries31 and whether the clinical diagnostic interview was conducted within 2 weeks of arrival into the prison (which may influence prevalence rates and also provides an estimate of mental health needs on reception to prison). For the update, we examined rates of comorbidity with substance misuse. The data extraction was done by two researchers independently (K.S. and K.W.). For further clarification about specific studies, we corresponded directly with the authors of the studies.

Data analysis

We analysed sources of heterogeneity by subgroup and metaregression analysis using dichotomous and continuous variables. The year that the interview was conducted and the average age of the prisoners were analysed as continuous variables. Sample size and response rate were analysed as both dichotomous and continuous variables. As the median of reported response rates was 81%, we defined 'low' as $\leq 80\% \nu$. 'high' as > 80%). The following were analysed only as dichotomous variables: gender, prisoner type (detainees/remand v. sentenced prisoners), reception status (interviewed in the first 2 weeks of reception ν . the rest), type of interviewer (psychiatrist v. non-psychiatrist), diagnostic instrument (clinical examination v. semi-structured interview using a diagnostic tool) and classification criteria (ICD v. DSM). Geographical location was analysed as lowmiddle-income v. high-income country.31 We included the US studies within the high-income country group. Also, we conducted an additional separate analysis of US studies (v. rest of world and ν . rest of high-income countries) for three reasons: first, there are over 2 million prisoners there (around a fifth of the world prisoner population); second, they constituted 30% of the included studies in the review; and third, mentally disordered prisoners in the USA are less likely to be diverted because of judicial and legal reasons, and hence this may contribute to higher prevalence rates.6

We used a recent method for further examination of heterogeneity, which involves removing up to four outliers and testing whether this reduces I^2 values to below 50%, and then investigating in more detail the study characteristics of these outliers.³²

We calculated pooled prevalence estimates and their 95% confidence intervals and transformed the zero cells to 0.5 in order to calculate prevalences as per standard methods. Heta-analyses for prevalences were conducted by gender and prisoner status. We measured the heterogeneity between studies with Cochran's Q (reported with a chi-squared value and P-value) and the I^2 statistic (with 95% confidence intervals) Heta-and used random-effects models for summary statistics as heterogeneity was high $(I^2 > 75\%)$. He I^2 is an estimate of the proportion of the total variation across studies that is beyond chance. In situations with high between-study heterogeneity, the use of random-effects

models is recommended as it produces study weights that primarily reflect the between-study variation and thus provide close to equal weighting. Univariate and multivariate metaregression analyses were used to explore possible sources of heterogeneity among studies. Factors in univariate metaregression with P-values of < 0.1 were included in the final model. We also conducted a test of funnel plot asymmetry (Egger's test) for publication bias using the publication (rather than the sample) as the unit of measurement. A funnel plot is a plot of the estimated prevalence against the sample size of the included studies. Egger's test can reveal a symmetric or asymmetric funnel plot. The latter indicates the existence of a significant publication bias or a systematic heterogeneity between studies. All analyses were done in STATA statistical software, version 11.1 on Windows.

Results

Study characteristics

The final data-set consisted of 81 publications, 56 based on the previous review from the period 1966–2001^{39–94} and 25 new ones (online Table DS1). ^{30,95–118} These publications provided data on 109 samples that included a total of 33 588 prisoners. Of these, 28 361 (84.4%) were male. The overall weighted mean age was 30.5 years. The studies were conducted in 24 different countries, 8 of which are classified as low–middle-income countries: Brazil, ¹⁰⁸ Dubai, ⁹³ India, ^{95,109} Iran, ⁹⁶ Kuwait, ⁹² Malaysia, ¹¹⁶ Mexico ⁹⁷ and Nigeria. ⁹¹

There were 72 studies from high-income countries. There were 25 studies from the USA, \$^{41,48,51,52,54-57,59,62-64,67,73,75,76,79,82,83,85-88,104,112}\$ 3 from Canada, \$^{42,72,80}\$ 5 from Australia, \$^{40,50,60,61,99}\$ and 1 from New Zealand. The remaining studies were conducted in Europe including eight in England and Wales, \$^{45,53,69,70,78,89,90,106}\$ six in Ireland, \$^{71,84,100,102,105,115}\$ three in Scotland, \$^{43,47,49}\$ and a number in The Netherlands, \$^{46,74,81,98}\$ Finland, \$^{58,65,66}\$ Germany, \$^{101,113,114}\$ Denmark, \$^{39,94}\$ Italy, \$^{107,117}\$ Greece, \$^{103,118}\$ Austria, \$^{110}\$ France, \$^{30}\$ Norway, \$^{77}\$ Spain \$^{111}\$ and Sweden. \$^{68}\$

Nine studies reported results from interviews carried out within 2 weeks of arrival into the prison, ^{98–100,102,104,106,110,112,115} two of them without giving information about the prisoner type (remand/detainee or sentenced). ^{99,115}

Psychotic illnesses

We identified 99 samples from 74 studies that reported rates of psychotic illnesses and included a total of 30 635 prisoners. $^{30,39-51,53-57,59-63,65-87,89-92,94-96,98,100-118}$ Overall, we calculated a random-effects pooled prevalence of 3.6% (95% CI 3.1–4.2) in male prisoners (1120 of 26 814 individuals), and 3.9% (95% CI 2.7–5.0) in female prisoners (182 of 3821 individuals) (Table 1). There was significant heterogeneity among these studies in the male ($\chi^2 = 416$, P < 0.0001, $I^2 = 83\%$, 95% CI 79–86) and female prisoners ($\chi^2 = 86$, P < 0.0001, $I^2 = 68\%$, 95% CI 54–79).

There was a significant difference in the prevalences in low–middle-income countries (5.5%, 95% CI 4.2–6.8) compared with high-income countries (3.5%, 95% CI 3.0–3.9) (Fig. 2), confirmed by meta-regression (β =0.0204, s.e.(β)=0.0095, P=0.035) (Table 2). We did not find any difference in prevalences between male and female prisoners, between detainees/remand and sentenced prisoners, and no statistically significant change in prevalence over time (β = -0.0001, s.e.(β)=0.0002, P=0.84) (Fig. 3). When we looked specifically at US studies (17 samples), there also appeared to be no change over time (β = -0.0006, s.e.(β)=0.0005, P=0.24). There was evidence of an asymmetric funnel plot (Egger's test, t=239.32, s.e.(t)=0.0044, P<0.001).

Major depression

We identified 54 publications that reported rates of major depression in 20 049 prisoners. $^{30,39,42,44-46,48,50-54,58,60-62,64,71,73,75-77,79-83,87-93,96-108,110,111,113-116,118}$ Overall, 10.2% (95% CI 8.8–11.7) of male prisoners (1686 of 16 021 individuals) and 14.1% (95% CI 10.2–18.1) of female prisoners (605 of 4028) were diagnosed with major depression (Fig. 4). There was significant heterogeneity among these studies in males ($\chi^2 = 541$, P < 0.0001, $I^2 = 91\%$, 95% CI 89–93) and also in females ($\chi^2 = 307$, $\chi^2 = 307$, $\chi^2 = 307$, $\chi^2 = 307$, 95% CI 90–94). Even after the exclusion of four outliers in both genders, the χ^2 remained above 50%.

There was no significant difference in the prevalence of depression between men and women. However, there appeared to be higher prevalences in those studies using DSM criteria and in low–middle-income countries, confirmed on univariate metaregression (Table 2). Whereas there was no evidence for rates of major depression changing over time in the non-US samples, the prevalence of depression appeared to be increasing over time in the US samples, of which there were 17 from 1970 to 2010 $(\beta = 0.0038, \text{s.e.}(\beta) = 0.0013, P = 0.008)$ (Fig. 5).

In a multivariate meta-regression analysis combining both income group and classification criteria, the finding of a higher prevalence rate in low–middle-income countries remained significant only for women prisoners and was based on a single Mexican study.⁹⁷ In the US studies, multivariate meta-regression was not possible as all the samples that reported information on classification criteria used DSM criteria. However in the non-US and high-income samples, classification criteria still remained significant when income group was included in the model and DSM studies reported higher prevalences of depression ($\beta = -0.0645$, s.e.(β) = 0.0282, P = 0.026). There was evidence of an asymmetric funnel plot (t = 27.78, s.e.(t) = 0.0452, t > 0.001).

Comorbidity

There were five publications since 2001 that reported rates of comorbidity in prisoners. ^{96,97,99,102,107} These rates ranged from 20.4 to 43.5% in those with any mental disorder who had comorbid substance misuse, from 13.6 to 95.0% in prisoners with psychotic illnesses with comorbid substance misuse, and 9.2 to 82.5% in individuals with mood disorders and major depression with concurrent substance misuse.

Discussion

Main findings

We report a systematic review of the prevalence of psychosis and depression in prisoners based on 109 separate samples (from 81

Variable	Psychosis, % (95% CI)	Major depression, 9 (95% CI)
Overall	3.7 (3.2-4.1)	11.4 (9.9–12.8)
Gender of inmates		
Male	3.6 (3.1-4.2)	10.2 (8.8-11.7)
Female	3.9 (2.7-5.0)	14.1 (10.2–18.1)
Prisoner status		
Sentenced prisoners	3.7 (3.0-4.2)	10.5 (8.8-12.1)
Remand prisoners (detainees)	3.5 (4.2-6.8)	12.3 (9.5–15.1)
Country		
Low/middle income	5.5 (4.2-6.8)	22.5 (10.6-34.4)
High income	3.5 (3.0-3.9)	10.0 (8.7-11.2)

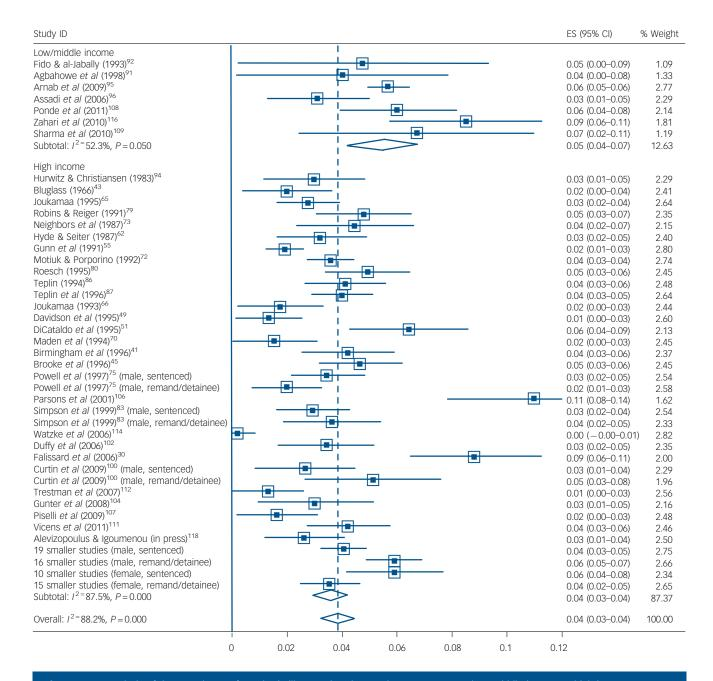


Fig. 2 Meta-analysis of the prevalence of psychotic illnesses in prisoners by country group (low-middle income v. high income).

Weights are from random-effects analysis. Smaller studies: n < 250. ES, prevalence.

publications) based on 33 588 prisoners. In addition, we have, for the first time to our knowledge, reviewed research in low- and middle-income countries (based on 5792 prisoners) and employed meta-regression analyses to explore sources of heterogeneity between studies. In particular, we have examined whether rates of mental illness in prisoners have been increasing over time.

Our main findings were that rates of psychosis in prisoners were significantly higher in low- and middle-income countries than in high-income ones (5.5% in low-middle- ν . 3.5% in high-income nations). Contrary to expert opinion, ¹¹⁹ there were no significant differences in rates of psychosis and depression between male and female prisoners or between detainees (or remand) and sentenced prisoners. In the 17 US samples included, there appeared to be an increasing prevalence of depression over the 31 years covered by these particular studies (1974–2005). In

addition, we found no differences in depression rates between men and women, detainees (or remand) and sentenced prisoners, or other study characteristics that may have explained heterogeneity. The overall prevalences of 3.7% of male and female prisoners with a psychotic illness, and 11.4% with major depression have not materially changed since a 2002 review based on 56 publications of mental illness.⁹

In contrast to one of our initial hypotheses, we did not find an increase in rates of psychosis and depression over time. The reasons for this are unclear but improvements in psychiatric care in prison, increased diversion of mentally disordered offenders from prison to hospital, and better living conditions may have contributed. The role of international organisations, over the past two decades, in improving prison health has also been suggested to have a played a part. 121

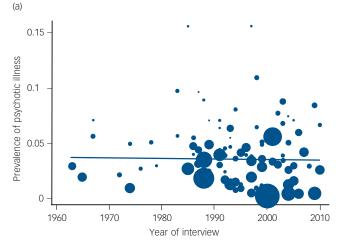
	Psychosis			Major depression		
/ariable and study characteristic ^a	β	s.e.(β)	Р	β	s.e.(β)	Р
Gender of inmates: male v. female	0.0016	0.063	0.800	0.0323	0.0222	0.151
Mean age of inmates (continuous)	-0.0009	0.0009	0.334	0.0011	0.0033	0.735
rear of study (continuous)	< 0.0001	0.0003	0.889	0.0015	0.0013	0.340
Country Low/middle v. high income USA v. rest of the world Within the USA, over time	0.0204 0.0007 -0.0006	0.0095 0.0060 0.0005	0.035 0.902 0.241	0.1157 -0.0043 0.0038	0.0318 0.0241 0.0013	0.001 0.859 0.008
Prisoner status: sentenced prisoners v. detainees	0.0025	0.0038	0.504	0.0136	0.0159	0.396
On reception: first 2 weeks of reception v. rest	-0.0016	0.0058	0.778	-0.0131	0.0241	0.588
Participation rate Continuous Low (≤80%) v. high (>80%)	-0.0184 -2.637	0.0333 3.0964	0.585 0.400	-0.0778 -0.2786	0.0998 1.1458	0.441 0.809
Sample size Continuous ≤500 v. >500	<0.0001 0.0088	0.0000 0.0062	0.337 0.156	<0.0001 -0.0147	0.0000 0.0275	0.577 0.594
nterviewer: psychiatrist v. other	-0.0015	0.0053	0.784	0.0199	0.0231	0.391
Diagnostic criteria: ICD v. DSM	-0.0021	0.0055	0.706	-0.0590	0.025	0.021

Implications

Three main implications arise from these findings. First, the substantial burden of treatable psychiatric morbidity is confirmed by these findings. One in seven prisoners has depression or psychosis, and treatment may confer additional benefits such as reducing the risks of suicide³ and self-harm¹²² within custody, and suicide^{123,124} and drug-related deaths on release⁴ as well as reoffending.^{5,6} As reoffending rates are high (at 50% in the USA and UK within 2 years of release),^{125,126} treatment of prisoners may have a potentially large impact on public safety. In this context, the lack of good-quality treatment evidence remains concerning.¹²⁷ The role of diversion away from prison at early stages of the criminal process and other collaborations between mental health and the justice system is underscored by our findings,^{18,128,129} particularly as repeat incarcerations are associated with mental illness.⁶

Second, the higher prevalence of psychosis in prisoners in lowand middle-income countries is notable as rates of imprisonment are increasing in more of these countries than in high-income ones, and possibly faster; also service provision is likely to be worse. Health services in such countries can potentially use the estimates reported in this review in developing prison medical services, particularly in countries where resources are unlikely to allow for local prevalence studies to be conducted. In poorer countries, the role of explicit mental health budgets in ongoing health programmes could be considered, particularly for marginalised populations such as prisoners. 130 Our report does not provide information on the causes of higher prisoner rates of psychosis in low- and middle-income nations but possibilities include fewer opportunities and services for diverting offenders to health services, a stronger relationship between mental illness and criminality, and different sociocultural factors that mean more mentally ill people end up in prison. Poorer legal representation for the mentally ill may be one such factor. The increased comorbidity with opioid use in prisoners found in some countries and that form part of the illegal drug trade may be another.⁹⁶

A final implication from this review is that, although internationally the prevalence of depression does not appear to be increasing in prisoners, in the USA, which has the largest prison



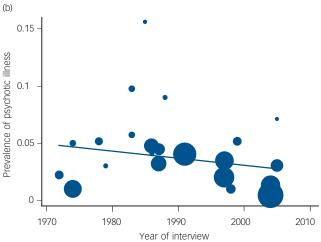


Fig. 3 Prevalence of psychotic illness in prisoners over time in (a) individual studies from all countries (including the USA) and (b) studies conducted in the USA only.

The size of the circles is proportional to the sample size of each study.

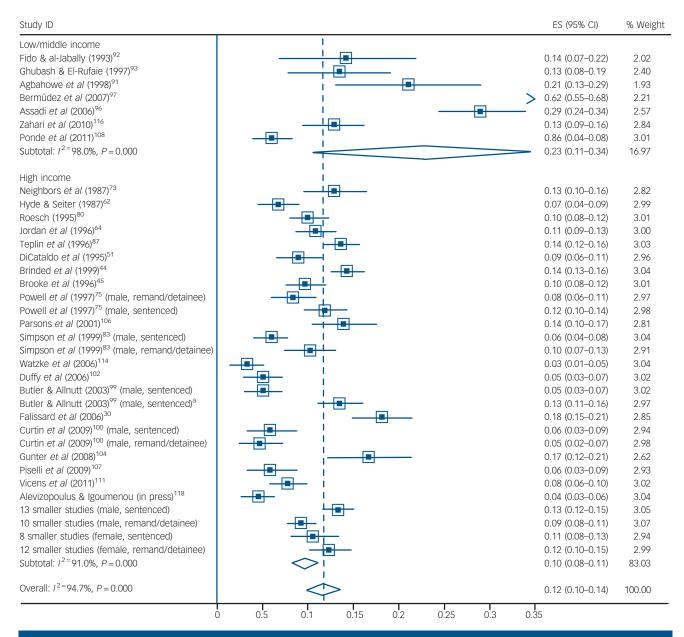


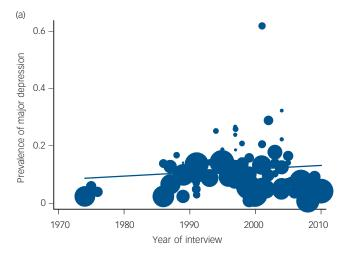
Fig. 4 Meta-analysis of the prevalence of major depression in prisoners by country group (low-middle income v. high income).

Weights are from random-effects analysis. Smaller studies: n < 250. ES, prevalence. a. On early reception.

population worldwide, the rate of depression appears to have been increasing over time. This was not found for psychosis in prisoners internationally or in the USA, which may be partly because the incidence of psychotic disorders has not increased in the general population either. 131 In relation to increased depression in US prisoners, further work could investigate the possible contributions of the closure of large psychiatric hospitals, the provision of community care, the funding of mental health and the reported increase in major depression rates in the general population.¹³² Whatever the causes, the US houses more than three times more mentally ill people in prison than in all psychiatric hospitals, ¹³³ and undertreatment for mental illness in US prisons exacerbates these problems. 134 Simple measures, including having policies and guidelines for the transfer of severely mentally ill people to psychiatric hospitals, training of prison staff and discharge planning, may improve these rates. 133

Strengths and limitations

The high levels of heterogeneity between the studies are to be expected as the studies were conducted by different groups in a large variety of prisons using differing methods, 135 and this may simply reflect real differences in prevalences over time and by region. This may also be an explanation for the asymmetric funnel plots we reported in addition to possible publication bias.³⁸ Also, publication bias may explain the small number of studies in lowand middle-income countries, and such bias is thought to contribute in all mental health research from these countries. 136 Our approach to this was to identify causes of heterogeneity, and two possible explanations were found. In depression, we found that studies using DSM criteria had higher rates than those using ICD criteria. Although such differences have occasionally been found in community studies, and a lower congruence between the two diagnostic systems for depression diagnoses compared with some other psychiatric disorders has also been



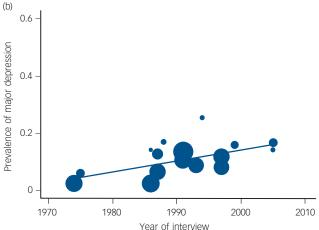


Fig. 5 Prevalence of major depression in prisoners over time in (a) individual studies from all countries (including the USA) and (b) studies conducted in the USA only.

The size of the circles is proportional to the sample size of each study.

reported,¹³⁷ particular reasons for this difference in prisoners are unclear. Possibilities include that in the diagnostic systems, fatigability is included in the core criteria for depression in ICD, but it is an associated (rather than a core) feature in DSM. In addition, it may be that the distinction between melancholic and non-melancholic forms of depression¹³⁸ is more important in prisoners as the overlap between sadness and clinical depression is more difficult to determine.

The strengths of this review include the large number of samples and prisoners included, and therefore the ability to examine prevalences by clinically relevant subgroups with some degree of precision. However, we identified only eight studies in low- and middle-income countries, and our findings should be interpreted with caution. Furthermore, we have examined heterogeneity using subgroup analyses and meta-regression, which allowed us to investigate dichotomous and continuous variables such as age, sample size and the date when the study was conducted. One of the limitations of the review is that there may be other explanations for the heterogeneity that we did not test, such as comorbidity with other mental disorders, but systematic data on this were lacking. Furthermore, the statistical power of testing trends within nations was limited, and even our findings on US trends were based on 17 studies.

Avenues for future research

A number of research implications arise from this review. First, studying the epidemiology of mental illness and criminality in low- and middle-income countries and how it compares with high-income countries may provide some reasons for the difference in psychosis prevalence. A recent review found no such studies in low- and middle-income countries. More research into the treatment of mentally ill prisoners and the most effective models of service delivery is pressing, and further comparison of novel approaches needs closer examination. Future prison surveys should include information on comorbidity and psychiatric history, suicide attempts within custody, treatment received in prison and adherence to treatment, and length of custody. In addition, the relationship between mental illness in prisoners and recidivism rates needs further examination.

In summary, prison provides a unique public health opportunity to treat mental illnesses that otherwise may not be treated in the community. Almost all prisoners return to their communities of origin, and effective treatment of mentally ill prisoners will have potentially substantial public health benefits and possibly reduce reoffending rates.

Seena Fazel, MD, Department of Psychiatry, University of Oxford, Warneford Hospital, UK; Katharina Seewald, Bsc, Department of Psychiatry, University of Oxford, Warneford Hospital, UK and Department of Psychology, University of Konstanz, Germany

Correspondence: Seena Fazel, University Department of Psychiatry, Warneford Hospital, Oxford OX3 7JX, UK, Email: seena.fazel@psych.ox.ac.uk

First received 10 May 2011, final revision 12 Dec 2011, accepted 17 Jan 2012

Funding

K.S. was funded by the German Friedrich-Ebert Stiftung.

Acknowledgements

We thank S. Agbahowe, H. Andersen, L. Birmingham, R. Bland, G. Cote, M. Davidson, B. Denton, R. Ghubash, J. Haapsalo, H. Herrman, W. Hurley, K. Jordan, M. Joukamaa, T. Maden, D. Mohan, B. Morentin, W. Narrow, K. Northrup, T. Powell, K. Rasmussen, C. Schoemaker, N. Singleton, C. Smith and G. Walters for kindly providing additional data from their studies for the initial review. We are grateful to T. Butler, B. Falissard, H. Kennedy, M. Pereira Pondé, M. Piselli and R. Quartesan, C. E. von Schoenfeld, R. Trestman and V. Tort for providing further information about their studies for the update. In addition, K. Abram, D. Black, C. James, O. Nielssen, M. I. da Rosa and K. Wada helpfully responded to queries. We are grateful to J. Baillargeon for comments on a previous draft. Kat Witt assisted as the second data extractor.

References

- 1 Walmsley R. World Prison Population List (8th edn). King's College London International Centre for Prison Studies, 2009.
- 2 Baillargeon J, Penn JV, Thomas CR, Temple JR, Baillargeon G, Murray OJ. Psychiatric disorders and suicide in the nation's largest state prison system. J Am Acad Psychiatry Law 2009; 37: 188–93.
- 3 Fazel S, Cartwright J, Norman-Nott A, Hawton K. Suicide in prisoners: a systematic review of risk factors. *J Clin Psychiatry* 2008; **69**: 1721–31.
- 4 Kariminia A, Law M, Butler T, Corben SP, Levy MH, Kaldor JM, et al. Factors associated with mortality in a cohort of Australian prisoners. Eur J Epidemiol 2007; 22: 417–28.
- 5 Fazel S, Yu R. Psychotic disorders and repeat offending: systematic review and meta-analysis. Schizophr Bull 2011; 37: 800–10.
- 6 Baillargeon J, Binswanger IA, Penn JV, Williams BA, Murray OJ. Psychiatric disorders and repeat incarcerations: the revolving prison door. Am J Psychiatry 2009; 166: 103–9.
- 7 Fazel S, Grann M, Kling B, Hawton K. Prison suicide in 12 countries: an ecological study of 861 suicides during 2003–2007. Soc Psychiatry Psychiatr Epidemiol 2011; 46: 191–5.

- 8 Binswanger IA, Stern MF, Deyo RA, Heagerty PJ, Cheadle A, Elmore JG, et al. Release from prison – a high risk of death for former inmates. N Engl J Med 2007; 356: 157–65.
- 9 Fazel S, Danesh J. Serious mental disorder in 23 000 prisoners: a systematic review of 62 surveys. *Lancet* 2002; **359**: 545–50.
- 10 Priebe S, Frottier P, Gaddini A, Kilian R, Lauber C, Martínez-Leal R, et al. Mental health care institutions in nine European countries, 2002 to 2006. Psychiatr Serv 2008; 59: 570–3.
- 11 Dressing H, Kief C, Salize H-J. Prisoners with mental disorders in Europe. Br J Psychiatry 2009; 194: 88.
- 12 Bradley-Engen MS, Cuddeback GS, Gayman MD, Morrissey JP, Mancuso D. Trends in state prison admission of offenders with serious mental illness. Psychiatr Serv 2010; 61: 1263–5.
- 13 Levy M. Health services for prisoners. BMJ 2011; 342: d351.
- 14 Moher D, Tsertsvadze A. Systematic reviews: when is an update an update? Lancet 2006; 367: 881–3.
- 15 Saxena S, Thornicroft G, Knapp M, Whiteford H. Resources for mental health: scarcity, inequity, and inefficiency. *Lancet* 2007; 370: 878–89.
- 16 Moher D, Liberati A, Tetzlaff J, Altman DG, The PG. Preferred reporting items for systematic reviews and meta-analyses: the PRISMA statement. PLoS Med 2009: 6: e1000097.
- 17 O'Keefe ML, Schnell MJ. Offenders with mental illness in the correctional system. *J Offender Rehabil* 2007; 45: 81–104.
- 18 Steadman HJ, Osher FC, Robbins PC, Case B, Samuels S. Prevalence of serious mental illness among jail inmates. *Psychiatr Serv* 2009; **60**: 761–5.
- 19 Kanyanya IM, Othieno CJ, Ndetei DM. Psychiatric morbidity among convicted male sex offenders at Kamiti Prison, Kenya. E Afr Med J 2007; 84: 151–5.
- 20 Kugu N, Akyuz G, Dogan O. Psychiatric morbidity in murder and attempted murder crime convicts: a Turkey study. Forensic Sci Int 2008; 175: 107–12.
- 21 Fazel S, Grann M. Psychiatric morbidity among homicide offenders: a Swedish population study. *Am J Psychiatry* 2004; **161**: 2129–31.
- 22 Fazel S, Hope T, O'Donnell I, Piper M, Jacoby R. Health of elderly male prisoners: worse than the general population, worse than younger prisoners. *Age Ageing* 2001; 30: 403–7.
- 23 Ajiboye PO, Yussuf AD, Issa BA. Current and lifetime prevalence of mental disorders in a juvenile borstal institution in Nigeria. Res J Med Sci 2009; 3: 26–30
- 24 Morgan RD, Fisher WH, Duan NH, Mandracchia JT, Murray D. Prevalence of criminal thinking among state prison inmates with serious mental illness. *Law Human Behav* 2010; 34: 324–36.
- 25 Lamb HR, Weinberger EL, Marsh SJ, Gross HB. Treatment prospects for persons with severe mental illness in an urban county jail. *Psychiatr Serv* 2007; 58: 782.
- 26 Segagni Lusignani G, Giacobone C, Pozzi F, Dal Canton F, Alecci P, Carra G. Disturbi mentali in una casa circondariale: uno studio di prevalenza [Mental disorders in a local prison: a prevalence study]. NÓOS 2006; 1: 23–34.
- 27 Fazel S, Bains P, Doll H. Substance abuse and dependence in prisoners: a systematic review. *Addiction* 2006; **101**: 181–91.
- 28 Goff A, Rose S, Purves D. Does PTSD occur in sentenced prison populations? A systematic literature review. Crim Behav Mental Health 2007; 17: 152–62.
- 29 Abdalla-Filho E, De Souza PA, Tramontina JF, Taborda JGV. Mental disorders in prisons. Curr Opin Psychiatry 2010; 23: 463–6.
- 30 Falissard B, Loze J-Y, Gasquet I, Duburc A, de Beaurepaire C. Prevalence of mental disorders in French prisons for men. *BMC Psychiatry* 2006; 6: 33.
- 31 The World Bank. How we Classify Countries: Country and Lending Groups. The World Bank, 2011 (http://data.worldbank.org/about/country-classifications/country-and-lending-groups).
- 32 Patsopoulos NA, Evangelou E, Ioannidis JP. Sensitivity of between-study heterogeneity in meta-analysis: proposed metrics and empirical evaluation. Int J Epidemiol 2008; 37: 1148–57.
- 33 Sweeting MJ, Sutton AJ, Lambert PC. What to add to nothing? Use and avoidance of continuity corrections in meta-analysis of sparse data. Stat Med 2004; 23: 1351–75.
- 34 Ioannidis JPA, Patsopoulos NA, Evangelou E. Uncertainty in heterogeneity estimates in meta-analyses. *BMJ* 2007; 335: 914–6.
- 35 Higgins JPT, Thompson SG. Quantifying heterogeneity in a meta-analysis. Stat Med 2002; 21: 1539–58.
- 36 Higgins JPT, Thompson SG, Deeks JJ, Altman DG. Measuring inconsistency in meta-analyses. *BMJ* 2003; 327: 557–60.
- 37 Ioannidis JPA, Patsopoulos NA, Rothstein HR. Reasons or excuses for avoiding meta-analysis in forest plots. *BMJ* 2008; 336: 1413–5.
- **38** Egger M, Smith GD, Schneider M, Minder C. Bias in meta-analysis detected by a simple, graphical test. *BMJ* 1997; **315**: 629–34.

- 39 Andersen HS, Sestoft D, Lillebaek T, Gabrielsen G, et al. Prevalence of ICD-10 psychiatric morbidity in random samples of prisoners on remand. Int J Law Psychiatry 1996; 19: 61–74.
- 40 Bartholomew AA, Brain LA, Douglas AS, Reynolds WS. A medico-psychiatric diagnostic review of remanded (without a request for a psychiatric report) male minor offenders. *Med J Aust* 1967; 1: 267.
- 41 Birmingham L, Mason D, Grubin D. Prevalence of mental disorder in remand prisoners: consecutive case study. *BMJ* 1996; 313: 1521–4.
- 42 Bland RC, Newman SC, Dyck RJ, Orn H. Prevalence of psychiatric disorders and suicide attempts in a prison population. *Can J Psychiatry* 1990; 35: 407–13
- 43 Bluglass R. A Psychiatric Study of Scottish Convicted Prisoners. University of St Andrews, 1966.
- 44 Brinded PMJ, Stevens I, Mulder RT, Fairley N, Malcolm F, Wells JE. Christchurch Prisons Psychiatric Epidemiology Study: methodology and prevalance rates for psychiatric disorder. *Crim Behav Ment Health* 1999; 9: 131–43.
- 45 Brooke D, Taylor C, Gunn J, Maden A. Point prevalence of mental disorder in unconvicted male prisoners in England and Wales. BMJ 1996: 313: 1524–7.
- **46** Bulten B. *Gevangen Tussen Straf en Zorg [Caught between Punishment and Care]*. Kluwer Academic Publishers. 1998.
- **47** Cooke DJ. Psychological Disturbance in the Scottish Prison System: Prevalence, Precipitants, and Policy. Scottish Office, 1994.
- **48** Daniel AE, Robins AJ, Reid JC, Wilfley DE. Lifetime and six-month prevalence of psychiatric disorders among sentenced female offenders. *Bull Am Acad Psychiatry Law* 1988; **16**: 333–42.
- 49 Davidson M, Humphreys MS, Johnstone EC, Owens DGC. Prevalence of psychiatric morbidity among remand prisoners in Scotland. BMJ 1995; 167: 545–8.
- 50 Denton B. Psychiatric morbidity and substance dependence among women prisoners: an Australian study. *Psychiatry Psychol Law* 1995; **2**: 173–7.
- 51 DiCataldo F, Greer A, Profit WE. Screening prison inmates for mental disorder: an examination of the relationship between mental disorder and prison adjustment. *Bull Am Acad Psychiatry Law* 1995; 23: 573–5.
- 52 Eyestone LL. An epidemiological study of attention-deficit hyperactivity disorder and depression in a male prison population. *Bull Am Acad Psychiatry Law* 1994; 22: 181–93.
- 53 Faulk M. A psychiatric study of men serving a sentence in Winchester prison. Med Sci Law 1976; 16: 244.
- 54 Gibson LE, Holt JC, Fondacaro KM, Tang TS, Powell TA, Turbitt EL. An examination of antecedent traumas and psychiatric comorbidity among male inmates with PTSD. J Traum Stress 1999; 12: 473–84.
- 55 Gunn J, Maden A, Swinton M. Treatment needs of prisoners with psychiatric disorders. BMJ 1991: 303: 338–41.
- **56** Gunn J, Robertson G, Dell S, Way C. *Psychiatric Aspects of Imprisonment*. Academic Press, 1978.
- 57 Guy E, Platt JJ, Zwerling I, Bullock S. Mental health status of prisoners in an urban jail. Crim Justice Behav 1985; 12: 29–53.
- 58 Haapasalo J. Vankien lapsuuden kaltoinkohtelu kaytosonogelmat ja aikuisian psyykkiset hairiot truama [Childhood maltreatment, behavioral problems and mental disorders among adult prisoners]. Psykologia 2000; 35: 45–57.
- **59** Harper D, Barry D. Estimated prevalence of psychiatric disorder in a prison population. *Abs Crim Pen* 1979; **19**: 237–42.
- 60 Herrman H, McGorry P, Mills J, Singh B. Hidden severe psychiatric morbidity in sentenced prisoners – an Australian study. Am J Psychiatry 1991; 148: 236–9.
- **61** Hurley W, Dunne MP. Psychological distress and psychiatric morbidity in women prisoners. *Aust N Z J Psychiatry* 1991; **25**: 461–70.
- **62** Hyde P, Seiter R. *The Prevalence of Mental Illness among Inmates in the Ohio Prison System*. Department of Mental Health and the Ohio Department of Rehabilitation and Correction Interdepartmenal Planning and Oversight Committee for Psychiatric Services to Corrections, 1987.
- 63 James JF, Gregory D, Jones RK, Rundell OH. Psychiatric morbidity in prisons. Hosp Comm Psychiatry 1980; 31: 674.
- 64 Jordan BK, Schlenger WE, Fairbank JA, Caddell JM. Prevalence of psychiatric disorders among incarcerated women: II. Convicted felons entering prison. Arch Gen Psychiatry 1996; 53: 513–9.
- 65 Joukamaa M. Psychiatric morbity among finnish prisoners with special reference to sociodemographic factors – results of the health survey of finnish prisoners (WATTU project). Forensic Sci Int 1995; 73: 85–91.
- 66 Joukamaa M. Mental health of Finnish prisoners results of a survey. J Forensic Psychiatr 1993; 4: 261–71.
- 67 Krefft KM, Brittain TH. A prisoner assessment survey: screenings of a municipal prison population. Int J Law Psychiatry 1983; 6: 113–24.

- 68 Levander S, Svalenius H, Jensen J. Psykiska skador vanliga bland interner [Common psychiatric disorders among inmates]. Lakartidningen 1997; 94: 46–50.
- **69** Maden A, Taylor C, Brooke D, Gunn J. *Mental Disorder in Remand Prisoners*. Home Office Research and Planning Unit, 1996.
- 70 Maden T, Swinton M, Gunn J. Psychiatric disorder in women serving a prison sentence. Br J Psychiatry 1994; 164: 44–54.
- 71 Mohan D, Scully P, Collins C, Smith C. Psychiatric disorder in an Irish female prison. Crim Behav Ment Health 1997: 7: 229–35.
- 72 Motiuk L, Porporino F. The Prevalence, Nature and Severity of Mental Health Problems among Federal Male Inmates in Canadian Penitentiaries. Research and Statistics Branch, Correctional Service, 1992.
- 73 Neighbors H, Williams D, Gunnings T, Lipscomb W, Broman C, Lepkowski J. The Prevalence of Mental Disorder in Michigan Prisons. Michigan Department of Corrections. 1987.
- 74 van Panhuis P. De Psychotische Patient in de TBS [The Psychotic Patient in the TBS]. Gouda Quint, 1997.
- 75 Powell TA, Holt JC, Fondacaro KM. Prevalence of mental illness among inmates in a rural state. Law Human Behav 1997; 21: 427–38.
- 76 Poythress N, Hoge S, Bonnie R, Monahan J, Eisenberg M, Feucht-Haviar T. The competence-related abilities of women criminal defendants. J Am Acad Psychiatry Law 1998; 26: 215–22.
- 77 Rasmussen K, Storsaeter O, Levander S. Psychiatric disorders in a Norwegian prison population. *Nord Psykiatr Suppl* 1998; 41: 79–80.
- 78 Robertson G. Correlates of crime among women offenders. *Med Sci Law* 1990: 30: 165–74
- 79 Robins R, Reiger D. Psychiatric Disorders in America: The Epidemiologic Catchment Area Study. The Free Press. 1991.
- 80 Roesch R. Mental health interventions in pretrial jails. In *Psychology and Law: Advances in Research* (eds GM Davies, S Lloyd-Bostock, M McMurran & C Wilson): 520–31. De Greuter, 1995.
- 81 Schoemaker D, VanZessen G. Psychische Stoornissen bij Gedetineerden [Psychiatric Disorders in Prisoners]. Trimbos-Instituut. 1997.
- 82 Schuckit MA, Hermann G, Schuckit JJ. Importance of psychiatric illness in newly arrested prisoners. *J Nerv Ment Dis* 1977; 165: 118–25.
- 83 Simpson A, Brinded P, Laidlaw T, Fairley N, Malcolm F. *The National Study of Psychiatric Morbidity in New Zealand Prisons*. Department of Corrections,
- 84 Smith C, O'Neill H, Tobin J, Walshe D, Dooley E. Mental disorders detected in an Irish prison sample. *Crim Behav Ment Health* 1996; 6: 177–83.
- 85 Swank GE, Winer D. Occurence of psychiatric disorder in a county jail population. Am J Psychiatry 1976; 133: 1331–3.
- 86 Teplin LA. Psychiatric and substance abuse disorders among male urban jail detainees. *Am J Public Health* 1994; 84: 290–3.
- 87 Teplin LA, Abram KM, McClelland GM. Prevalence of psychiatric disorders among incarcerated women: I. Pretrial jail detainees. Arch Gen Psychiatry 1996: 53: 505–12.
- 88 Washington P, Diamond RJ. Prevalence of mental illness among women incarcerated in five California county jails. Res Community Ment Health 1985; 5: 33–41.
- 89 Watt F, Tomison A, Torpy D. The prevalence of psychiatric disorder in a male remand population: a pilot study. J Forensic Psychiatr 1993; 4: 75–83.
- 90 Wilkins J, Coid J. Self-mutilation in female remanded prisoners: I. An indicator of severe psychopathology. Crim Behav Ment Health 1991; 1: 247–67.
- 91 Agbahowe SA, Ohaeri JU, Ogunlesi AO, Osahon R. Prevalence of psychiatric morbidity among convicted inmates in a nigerian prison community. E Afr Med J 1998: 75: 19–26.
- 92 Fido AA, al-Jabally M. Presence of psychiatric morbidity in prison population in Kuwait. Ann Clin Psychiatry 1993; 5: 107–10.
- 93 Ghubash R, El-Rufaie O. Psychiatric morbidity among sentenced male prisoners in Dubai: transcultural perspectives. *J Forensic Psychiatr* 1997; 8: 440–6.
- 94 Hurwitz S, Christiansen K. Criminology (2nd edn). George Allen & Unwin, 1983.
- 95 Arnab B, Prativa S, Ray TK. Persons with major psychiatric illness in prisons a three years study. J Indian Med Assoc 2009; 107: 14.
- 96 Assadi SM, Noroozian M, Pakravannejad M, Yahyazadeh O, Aghayan S, Shariat SV, et al. Psychiatric morbidity among sentenced prisoners: prevalence study in Iran. Br J Psychiatry 2006; 188: 159–64.
- 97 Bermúdez CE, Romero Mendoza MP, Rodríguez Ruiz EM, Durand-Smith AL, Saldívar Hernández GJ. Female depression and substance dependence in the Mexico City penitentiary system. Salud Ment 2007; 30: 53–61.

- 98 Bulten E, Nijman H, van der Staak C. Psychiatric disorders and personality characteristics of prisoners at regular prison wards. Int J Law Psychiatry 2009: 32: 115–9.
- 99 Butler T, Allnutt, S. Mental Illness among New South Wales Prisoners. NSW Correction Health Service, 2003.
- 100 Curtin K, Monks S, Wright B, Duffy DM, Linehan SA, Kennedy HG. Psychiatric morbidity in male remanded and sentenced committals to Irish prisons. *Ir J Psychol Med* 2009; 26: 169–73.
- **101** Dudeck M, Kopp D, Kuwert P. Prevalence of psychiatric disorders in prisoners with a short imprisonment: results from a prison in north Germany. *Psychiatr Prax* 2009; **36**: 219.
- 102 Duffy D, Linehan S, Kennedy HG. Psychiatric morbidity in the male sentenced Irish prisons population. Ir J Psychol Med 2006; 23: 54–62.
- 103 Fotiadou M, Livaditis M, Manou I, Kaniotou E, Xenitidis K. Prevalence of mental disorders and deliberate self-harm in Greek male prisoners. Int J Law Psychiatry 2006; 29: 68–73.
- 104 Gunter TD, Arndt S, Wenman G, Allen J, Loveless P, Sieleni B, et al. Frequency of mental and addictive disorders among 320 men and women entering the lowa prison system: use of the MINI-Plus. J Am Acad Psychiatry 2008: 36: 27–34.
- 105 Linehan SA, Duffy DM, Wright B, Curtin K, Monks S, Kennedy HG. Psychiatric morbidity in a cross-sectional sample of male remanded prisoners. *Ir J Psychol Med* 2005; 22: 128–32.
- 106 Parsons S, Walker L, Grubin D. Prevalence of mental disorder in female remand prisons. J Forensic Psychiatr 2001; 12: 194–202.
- 107 Piselli M, Elisei S, Murgia N, Quartesan R, Abram KM. Co-occurring psychiatric and substance use disorders among male detainees in Italy. Int J Law Psychiatry 2009; 32: 101–7.
- 108 Ponde PP, Cruz Freire AC, Santos Mendonca MS. The prevalence of mental disorders in detainees in the city of Salvador, Bahia, Brazil. J Forensic Sci 2011; 56: 679–82.
- 109 Sharma A, Nijhawan M, Sharma DK, Sushil CS. Psychosocial and psychiatric aspect of criminal behavior. *Indian J Psychiatr* 2010; 52: S37.
- 110 Stompe T, Brandstätter N, Ebner N, Fischer-Danzinger D. Psychiatric disorders in prison inmates [Psychiatrische Störungen bei Haftinsassen]. J Neurol Neurochir Psychiatr 2010; 11: 20–3.
- 111 Vicens E, Tort V, Dueñas RM, Muro Á, Pérez-Arnau F, Arroyo JM, et al. The prevalence of mental disorders in Spanish prisons. *Crim Behav Ment Health* 2011; 21: 321–32.
- 112 Trestman RL, Ford J, Zhang W, Wiesbrock V. Current and lifetime psychiatric illness among inmates not identified as acutely mentally ill at intake in Connecticut's jails. J Am Acad Psychiatry Law 2007; 35: 490–500.
- 113 von Schoenfeld CE, Schneider F, Schroder T, Widmann B, Botthof U, Driessen M. Prevalence of psychiatric disorders, psychopathology, and the need for treatment in female and male prisoners. Nervenarzt 2006; 77: 830.
- 114 Watzke S, Ullrich S, Marneros A. Gender- and violence-related prevalence of mental disorders in prisoners. *Eur Arch Psychiatry Clin Neurosci* 2006; 256:
- 115 Wright B, Duffy D, Curtin K, Linehan S, Monks S, Kennedy HG. Psychiatric morbidity among women prisoners newly committed and amongst remanded and sentenced women in the Irish prison system. *Ir J Psychol Med* 2006; 23: 47–53.
- 116 Zahari MM, Hwan Bae W, Zainal NZ, Habil H, Kamarulzaman A, Altice FL. Psychiatric and substance abuse comorbidity among HIV seropositive and HIV seronegative prisoners in Malaysia. Am J Drug Alcohol Abuse 2010; 36: 31–8.
- 117 Zoccali R, Muscatello MR, Bruno A, Cambria R, Cavallaro L. Mental disorders and request for psychiatric intervention in an Italian local jail. *Int J Law Psychiatry* 2008; 31: 447–50.
- 118 Alevizopoulus G, Igoumenou, A. Mental health problems in male prisoners in Greece and their relation to the criminal history. Int J Law Psychiatry, in press.
- 119 World Health Organization. Women's Health in Prison. WHO, 2009.
- 120 Skeem J, Manchak S, Peterson J. Correctional policy for offenders with mental illness: creating a new paradigm for recidivism reduction. *Law Hum Behav* 2011; 35: 110–26.
- 121 Fraser A, Møller L, van den Bergh B. The health of prisoners. *Lancet* 2011; 377: 2002.
- 122 Lohner J, Konrad N. Risk factors for self-injurious behaviour in custody: problems of definition and prediction. Int J Prison Health 2007; 3: 135–61.
- 123 Pratt D, Appleby L, Piper M, Webb R, Shaw J. Suicide in recently released prisoners: a case-control study. *Psychol Med* 2010; 40: 827–35.
- 124 Bird SM. Changes in male suicides in Scottish prisons: 10-year study. Br J Psychiatry 2008; 192: 446–9.

- **125** Home Office. *Probation Statistics England and Wales 2002*. Home Office Research. Development and Statistics Directorate. 2004.
- 126 Langan P, Lewin D. *Recidivism of Prisoners Released in 1994*. Bureau of Justice Statistics, 2002 (http://bjs.ojp.usdoj.gov/index.cfm?ty=pbdetail&iid=1134).
- 127 Fazel S, Baillargeon J. The health of prisoners. Lancet 2011; 377: 956-65.
- 128 Morrissey JP, Fagan JA, Cocozza JJ. New models of collaboration between criminal justice and mental health systems. Am J Psychiatry 2009; 166: 1211–4.
- 129 Hassan L, Birmingham L, Harty MA, Jones P, King C, Lathlean J, et al. Prospective cohort study of mental health during imprisonment. Br J Psychiatry 2011; 198: 37–42.
- 130 Prince M, Patel V, Saxena S, Maj M, Maselko J, Phillips MR, et al. No health without mental health. *Lancet* 2007; 370: 859–77.
- 131 McGrath J, Saha S, Welham J, El Saadi O, MacCauley C, Chant D. A systematic review of the incidence of schizophrenia: the distribution of rates and the influence of sex, urbanicity, migrant status and methodology. BMC Medicine 2004; 2: 13.
- 132 Kessler RC, Berglund P, Demler O, Jin R, Koretz D, Merikangas KR, et al. The epidemiology of major depressive disorder. JAMA 2003; 289: 3095–105.

- 133 Torrey E, Kennard A, Eslinger D, Lamb R, Pavle J. More Mentally III Persons are in Jails and Prisons than Hospitals: A Survey of the States. Treatment Advocacy Center, 2010.
- **134** Wilper AP, Woolhandler S, Boyd JW, McCormick D, Bor DH, Himmelstein DU, et al. The health and health care of US prisoners: results of a nationwide survey. *Am J Public Health* 2009; **99**: 666–72.
- 135 Higgins JPT. Commentary: heterogeneity in meta-analysis should be expected and appropriately quantified. Int J Epidemiol 2008; 37: 1158–60.
- 136 Singh D. Publication bias—a reason for the decreased research output in developing countries. S Afr Psychiatr Rev 2006; 9: 153–5.
- 137 Cheniaux E, Landeira-Fernandez J, Versiani M. The diagnoses of schizophrenia, schizoaffective disorder, bipolar disorder and unipolar depression: interrater reliability and congruence between DSM-IV and ICD-10. Psychopathology 2009; 42: 293–8.
- 138 Parker G. Classifying depression: should paradigms lost be regained? Am J Psychiatry 2000; 157: 1195–203.
- 139 Fazel S, Gulati G, Linsell L, Geddes JR, Grann M. Schizophrenia and violence: systematic review and meta-analysis. PLoS Med 2009; 6: e1000120.
- **140** Raimer B, Stobo J. Health care delivery in the texas prison system: the role of academic medicine. *JAMA* 2004; **292**: 485–9.

Table DS1 Update: Details of included Studies since 2001									
Study	Year of interview	Country	Income group	Sampling	Instrument	Diagnostic criteria	Psychiatric Interviewer	Mean age (years)	Participation Rate (%)
Alevizopoulus, 2010	2010	Greece	High	Systematic	ISPI	DSM	N	26.9	Not stated
Arnab, 2009	2001	India	Low-middle	Not stated	SCID	DSM-IV	Υ	34.8	Not stated
Assadi, 2006	2002	Iran	Low-middle	Stratified random	SCID	DSM-IV	Υ	32.7	88
Bermudez, 2009	2001	Mexico	Low-middle	Convenience	MINI	DSM-IV	N	30.6	Not stated
Bulten,2009	2009	Netherlands	High	Simple random	MINI	DSM-III-R	N	30.4	81
Butler, 2005	2001	Australia	High	Consecutive	CIDI	DSM-IV	N	29.6	85
Curtin, 2009	2004	Ireland	High	Consecutive	SADS-L	ICD-10	N	29.8	92
Dudeck, 2009	2006	Germany	High	Not stated	SCID	DSM-IV	Υ	31.2	Not stated
Duffy, 2006	2001	Ireland	High	Systematic	SADS-L	ICD-10	Υ	37.1	64
Falissard, 2006	2003	France	High	Stratified random	MINI	DSM-IV	Υ	37	63
Fotiadou, 2004	2001	Greece	High	Systematic	MINI	DSM-IV	N	36.5	85
Gunter, 2008	2005	US	High	Simple random	MINI	DSM-IV	N	31.1	Not stated
Linehan, 2009	2002	Ireland	High	Stratified random	SADS-L	ICD-10	N	29.6	70
Parsons, 2001	1998	UK	High	Population	SADS-L	ICD-10	N	28.1	89
Piselli, 2009	2005	Italy	High	Consecutive	SCID	DSM-IV	Υ	35.5	72
Ponde, 2010	2006	Brazil	Low-middle	Not stated	MINI	DSM-IV	N	33	Not stated
Sharma, 2010	2010	India	Low-middle	Simple random	Clinical interview	Not stated	N	Not stated	Not stated
Stompe, 2010	2008	Austria	High	Consecutive	SCAN	ICD-10	N	Not stated	Not stated
Trestman, 2007	2004	US	High	Systematic	SCID	DSM-IV	N	32	Not stated
Vicens, 2011	2007	Country	High	Simple random	SCID	DSM-IV	N	Not stated	90
von Schoenfeld, 2006	2003	Germany	High	Not stated	SCID	DSM-IV	N	34	82
Watzke, 2006	2000	Germany	High	Not stated	SCAN	ICD-10	Υ	31.6	Not stated
Wright, 2006	2002	Ireland	High	Population	SADS-L	ICD-10	Υ	27.4	76
Zahari, 2010	2009	Malaysia	Low-middle	Stratified random	SCID	DSM-IV	Υ	35	Not stated
Zoccali, 2008	2003	Italy	High	Population	SCID	DSM-III-R	Υ	35.8	Not stated

CIDI = Composite International Diagnostic Interview; ISPI = Iowa Structured Psychiatric Interview; MINI = Mini-International Neuropsychiatric Interview; SADS-L = Schedule for Affective Disorders and Schizophrenia; SCAN = Schedules for Clinical Assessment in Neuropsychiatry; SCID = Structured Clinical Interview for DSM-IV

DSM-IV = Diagnostic and Statistical Manual of Mental Disorders (by the American Psychiatric Association),

ICD-10 = International Statistical Classification of Diseases and Related Health Problems (by the World Health Organization)